World Wide WebQuests

Narva College Teacher's Conference February 28, 2003

Noora Mahmassani English Language Fellow, Narva College



The World is Your Classroom



About me





Agenda

- 1. Discussion
- 2. Brief explanation: the *what* and the *why*
- 3. Trying some examples
- 4. Creating WebQuests
- 5. Idea share & closing

How often do your students use technology in your classroom? How do they use it? What are the advantages of students using technology? What are the challenges?

What are WebQuests?

 Inquiry based problem solving activity in which students use Internet based sources to solve a problem

What they're not...

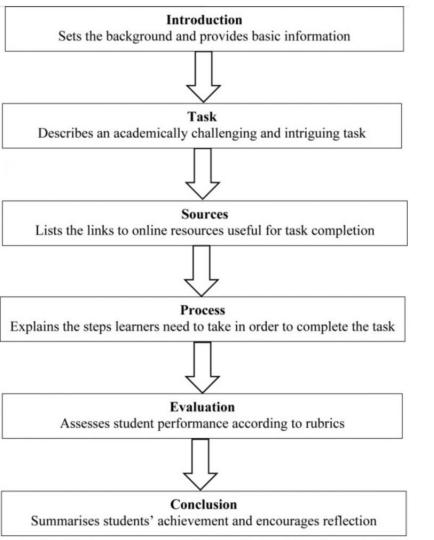
• An information scavenger hunt



Dr. Bernie Dodge, inventor the WebQuest

- Teamwork & expert roles
- Digital literacy
- Student-centered
- Product and solution oriented

"I enjoyed walking around and helping where necessary and listening to the buzz of conversations as students pooled their notes and tried to come to a decision. The things they were talking about were much deeper and more multifaceted than I had ever heard from them. That evening I realized that this was a different way to teach -- and that I loved it!" - Bernie Doge quoted in Education World, 2012



What are the parts?

Graphic: S. Kurt, 2021 Educational Technology

WebQuest example 1:

Introduction

Whether we like it or not, almost all teens today are online. In this WebQuest, you will explore the benefits and drawbacks of social media and screens. You will decide on a plan that works best for you to be safe and happy online.

Tasks

- 1. Learn about digital footprints. Create a picture of your own online presence right now.
- 2. Watch videos of teens talking about their experience with social media. Write a letter to one of the teens in the videos.
- 3. Analyze statistics about cyberbullying.
- 4. Final product: write a social media contract.

Introduction

We eat plants every day. But what are we really eating? In this WebQuest, you will find out!

Tasks

- 1. Draw a diagram of the external parts of a plant.
- 2. Create a table with examples of edible external plant parts.
- 3. Plan a meal that includes a variet of edible plant parts.

Sources

Generation Genius: External Plant Parts YouTube: PeekaBoo Kids Parts of a Plant Veggies Grow Edible Parts Table

What went well?

What would you change or add?

WebQuest example 3:

Introduction

Teenagers all over the world love fast food. In this WebQuest, you'll become a consultant for one of the Estonian headquarters of one of the biggest fast food chains in the world: McDonald's, Burger King, or KFC. You'll be in charge of adding a menu item in Estonia and promoting that menu item.

Tasks

1. Choose a fast food menu item from the menu to add to the Estonian menu.

- 2. Evaluate fast food advertisements for their strengths and weaknesses.
 - 3. Design a print ad to promote this item in Estonia.

Sources

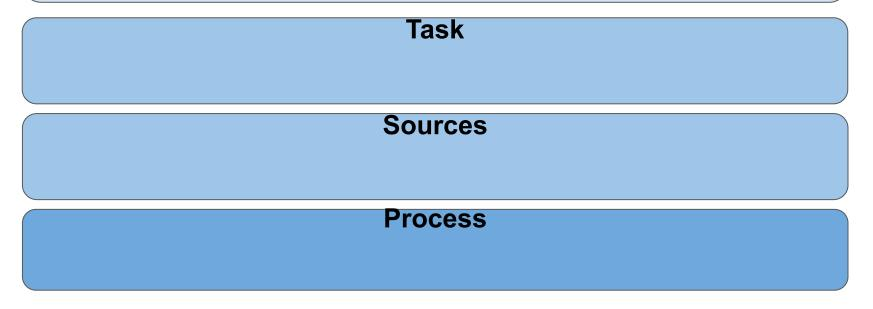
BuzzFeed: Bizarre Fast-Food Menu Items From Around The World The Ringer: Top 50 Fast Food Items in the USA Penji: Best Food Ad Designs That Will Make You Hungry For More Many Pixels: 16 Memorable Food Ad Ideas from Famous Food Brands

What went well?

What would you change or add? Create your own ...


Introduction

It's been a long, cold winter in Estonia. We are all feeling a little cold and gloomy.





Idea Share: What did you come up with?



Evaluation

Let me know what you thought ...



https://www.educationworld.com/a_issues/chat/chat015.shtml

https://www.teachingenglish.org.uk/professional-development/teachers/integrating-ict/articles/webquests

https://www.thirteen.org/edonline/concept2class/webquests/index.html

https://educationaltechnology.net/webquest-an-inquiry-oriented-approach-in-learning/