

Creative ways of developing speaking skills in English classes

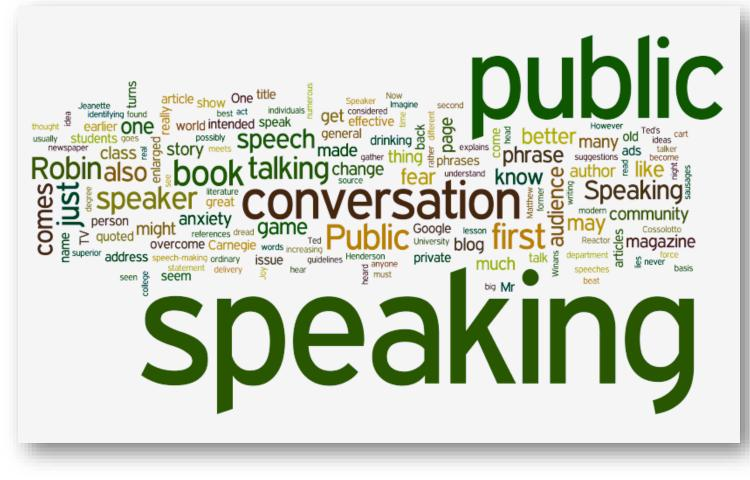
Lecturers: Vaida Juciene and Gintare Kolesnikova

Lithuania

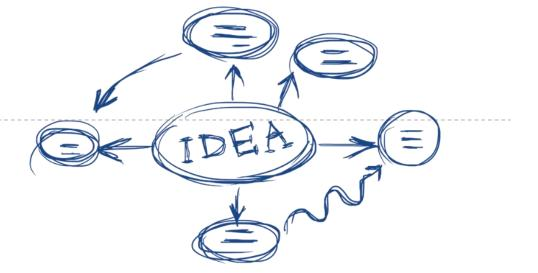
Speaking is regarded as the most important skill students can acquire, and communicative language teaching and collaborative learning serve best for this aim.



- Brainstorming;
- Introducing game;
- Card swapping discussion;
- One minute talk;
- Creating a story.



BRAINSTORMING



Use your internet enabled electronic devices to enter the site so that to brainstorm on the topic in order get to know each other:

https://padlet.com/vaidajuce/narva

INTRODUCING GAME



Work in pairs with a person next to you.

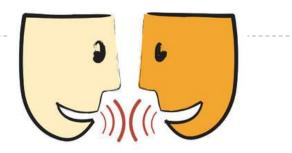
Using the given scheme, find out which information was posted by your partner in the brainstorming task and other personal details about him/her.

The information you find out while communicating with each other must be reported to the audience.

http://www.online-stopwatch.com/full-screen-stopwatch/

When you follow this model, it will keep you talking for longer than you think!

CARD - SWAPPING DISCUSSION



Choose a card and find a partner to work with.

The discussion is based on the cards that you hold – answer each other's questions provided on the card.

Next, you have to swap your cards, find a new partner and do the same once again.

You take turns selecting a lettered cloud. After clicking it, it will hyperlink to a 'talk for a minute' slide. Read the question, check understanding, then talk for a minute on the topic.



Create a story by adding one sentence after the other. The story starts with a sentence...

<u>O</u>nce upon a time a number of respectful educators from various countries met at Narva College.

<u>**P</u>**eople were very interested in CLIL and ELT.</u>

Question sets and various discussions were organized during the conference.



What is the shortest word in English language that contains the letters: abcdef



https://padlet.com/vaidajuce/feedback